The FROST



1638 SQ.FT.



3 BEDROOMS

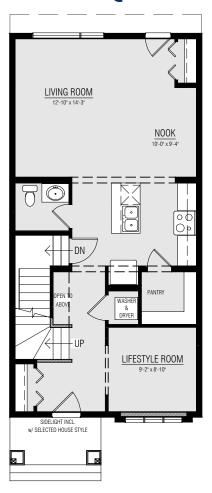


2.5 BATHROOMS

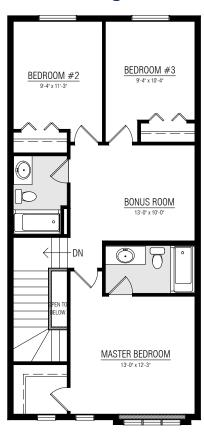
20'



MAIN FLOOR **804 SQ.FT.**



UPPER FLOOR **834 SQ.FT.**



OTHER **ELEVATIONS**

CRAFTSMAN



TRADITIONAL FARMHOUSE







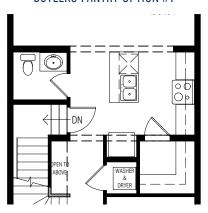


Copyright © Lincolnberg Master Builder, 2021. Revised July 28, 2022 9:28 AM. This plan is the property of Lincolnberg Master Builder. Floorplans, specifications and dimensions shown are approximate, and are subject to change without notice. All rights reserved, including the right to reproduction in whole or in part. Rendering(s) are artist concept only. E. & O.E.

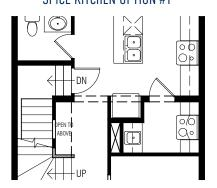
FROST OPTIONS

MAIN FLOOR KITCHEN OPTIONS

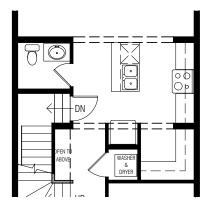
BUTLERS PANTRY OPTION #1



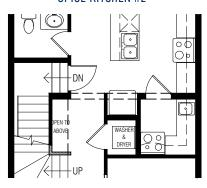
SPICE KITCHEN OPTION #1



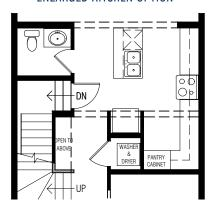
BUTLERS PANTRY OPTION #2



SPICE KITCHEN #2



ENLARGED KITCHEN OPTION





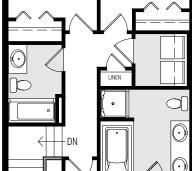
FROST OPTIONS

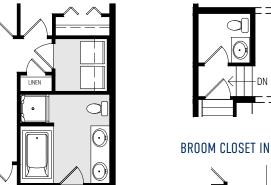
UPPER FLOOR STANDARD

UPPER FLOOR OPTIONS SECOND FLOOR LAYOUT OPTION

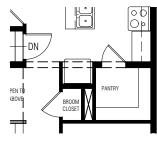
MAIN FLOOR **OPTIONS**

HALF BATH LAYOUT OPTION

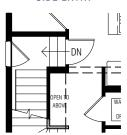


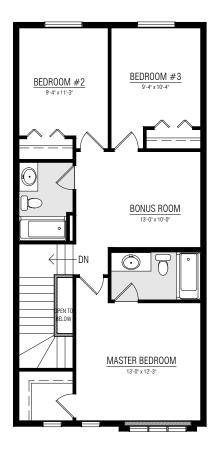


BROOM CLOSET IN LIEU OF LAUNDRY











FROST OPTIONS

OPTION

BASEMENT DEVELOPMENT
— OPTION —

SECONDARY SUITE 565 SQ. FT.

BASEMENT DEVELOPMENT 565 SQ. FT.

